



Source: Bangladesh Bank, BBS and Sandhani AML Research

Historical Export Trend and Growth Export (USD bn) ----- Growth (YoY) 34.4% 40% 60.0 50.0 30% 10.5% 15.1% 1.2% 5.8% 11.7% 9.8% -16.9% 40.0 11.2% 20% 4% 30.0 10% 20.0 0% 10.0 -10% -20% 2018/19 2015-16 2017-18 2020-21 2012:13 2014-15 2019-20 2021-22 2 2016 20'

Source: Bangladesh Bank and Sandhani AML Research



Source: Bangladesh Bank and Sandhani AML Research



Source: Bangladesh Bank and Sandhani AML Research

July 2022 Per Capita Income and Growth Per Capita Income (USD) Growth (YoY) 9.0% 12% 5.3%^{11.4%} 8.1% 8.7% 10% 8.2% 8% 6%

1,000 1,879 2,043 2,209 2,326 2,824 500 2,59 0 2016-17 2017-18 2018-19 2019-20 2020-21 2021-22(P)

Source: Bangladesh Bank, BBS and Sandhani AML Research

LTM Export Trend and Growth

3,000

2,500

2,000

1,500



Source: Bangladesh Bank and Sandhani AML Research



Source: Bangladesh Bank and Sandhani AML Research



Source: Bangladesh Bank and Sandhani AML Research



4%

2%

0%

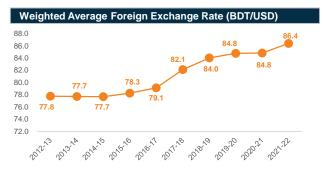




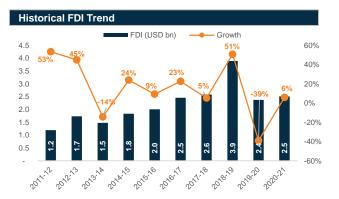
Source: Bangladesh Bank and Sandhani AML Research

Persons Left for abroad on Employment - Growth (YoY) No. of Persons (in '000) 253% 1 200 300% 250% 1,000 200% -21% 48% 800 150% 600 100% 50% 400 0% 200 -50% -100% 2018-19 2012:13 2014-15 2015-16 2016-17 2017-18 2019-20 2021-22 2020-21 2 2013

Source: Bangladesh Bank and Sandhani AML Research



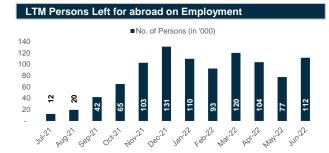
Source: Bangladesh Bank and Sandhani AML Research



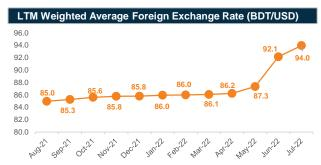
Source: Bangladesh Bank and Sandhani AML Research



Source: Bangladesh Bank and Sandhani AML Research



Source: Bangladesh Bank and Sandhani AML Research



Source: Bangladesh Bank and Sandhani AML Research

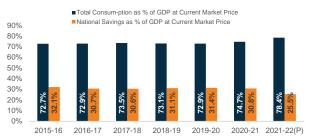
Last Three Years FDI Trend FDI (USD bn) Growth (YoY) 32% 50% 1.20 60% Ì. 1.00 40% 23% 18% 0.80 20% -28% 0.60 0% 0.40 -20% 0.20 -40% 0.89 0.00 Julisep FY122 October FV'2 Jan Mar FY 22 -60% APT-JUNFY'19 Julisep FT120 octuber F1'29 Jannar FY 29 Potun Fri 20 Julisep F4'21 OctuBer Fr'21 Jannar FY 21 APHUNFY'21

Source: Bangladesh Bank and Sandhani AML Research









Source: Bangladesh Bank and Sandhani AML Research

Historical Inflation (Point-to-Point) 10.0 8.0 6.0 4.0 2.0 2012-2013- 2014- 2015- 2016- 2017- 2018- 2019-2020-2021-13 14 15 16 17 18 19 20 21 22

5.2 5.9 6.3

 Non-Food
 7.8
 5.5
 6.2
 7.5
 3.7
 4.9
 5.7

 Source: Bangladesh Bank and Sandhani AML Research

- General

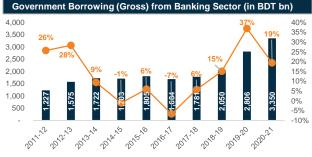
Food

81 70 63 55 59 55 55 60 56 76

8.3 8.0 6.3 4.2 7.5 6.0 5.4 6.5 5.5 8.4

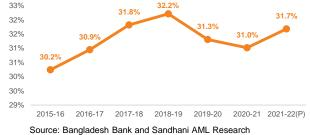


Source: Bangladesh Bank and Sandhani AML Research



Source: Bangladesh Bank and Sandhani AML Research

July 2022 National Investment (as a % of GDP) Total Invest-ments as % of GDP at Current Market Price

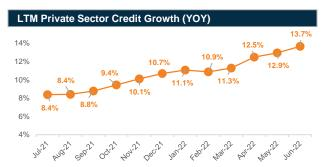


LTM Inflation (Point-to-Point) 10.0 8.0 6.0 4.0 2.0 0.0 Aug- Sep-Oct- Nov- Dec- Jan-Feb- Mar-Apr- May-Jun Jul-21
 Jul-21
 21
 21
 21
 21
 21
 21
 21

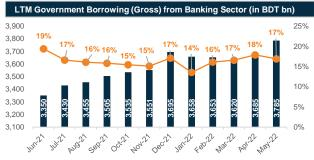
 5.4
 5.5
 5.6
 5.7
 6.0
 6.1
 22 5.9 22 6.2
 22
 22
 22
 22
 22

 6.2
 6.3
 7.4
 7.6
 General 5.1 5.2 5.2 5.2 5.4 5.5 5.6 6.2 6.3 6.2 8.3 - Food 8.4 Non-Food 5.8 6.1 6.2 6.5 6.9 7.0 6.3 6.1 6.0 6.4 6.1 6.3

Source: Bangladesh Bank and Sandhani AML Research



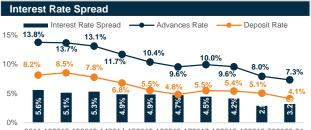
Source: Bangladesh Bank and Sandhani AML Research



Source: Bangladesh Bank and Sandhani AML Research

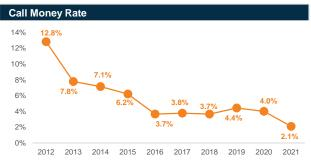




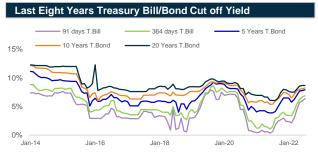


2011-122012-132013-142014-152015-162016-172017-182018-192019-202020-21

Source: Bangladesh Bank and Sandhani AML Research



Source: Bangladesh Bank and Sandhani AML Research

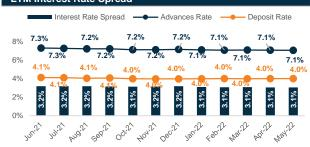


Source: Bangladesh Bank and Sandhani AML Research

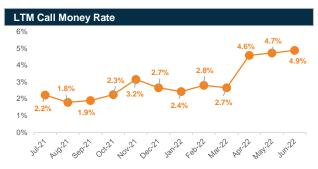


Source: Bangladesh Bank and Sandhani AML Research

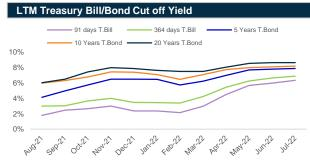
LTM Interest Rate Spread



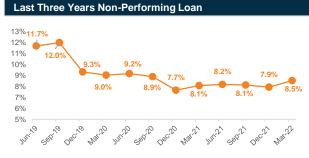
Source: Bangladesh Bank and Sandhani AML Research



Source: Bangladesh Bank and Sandhani AML Research



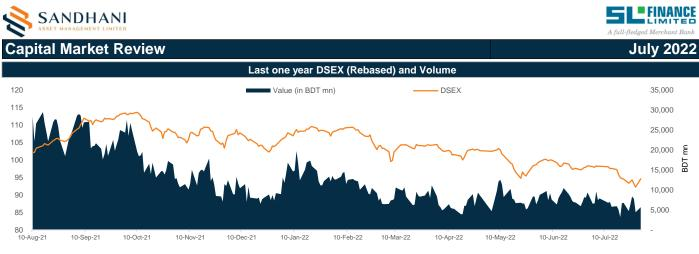
Source: Bangladesh Bank and Sandhani AML Research



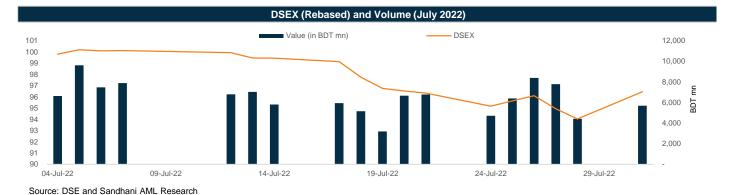
Source: Bangladesh Bank and Sandhani AML Research



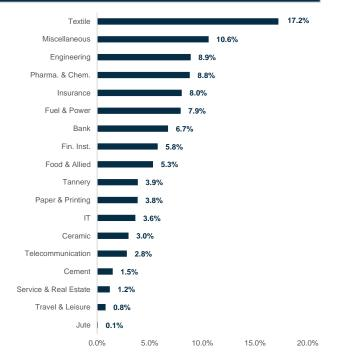
July 2022



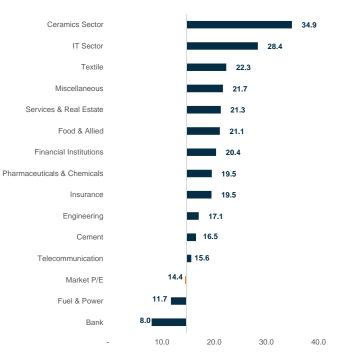








Sectorwise P/E (As on June 2022)



Source: DSE and Sandhani AML Research

Source: DSE and Sandhani AML Research





This information and opinion contained in this report have been complied by our research department from sources believed by it to be reliable and in good faith, but no representation or warranty, express or implied, is made as to their accuracy, completeness or correctness. All opinions and estimates contained in the document constitute the department's judgment as of the date of this document and are subject to change without notice and are provided in good faith but without legal responsibility.

This report may contain forward looking statements which are often but not always identified by the use of words such as anticipate, believe, estimate, intend, plan, expect, forecast, predict and project and statements that an event or result may, will, can should, could or might occur or be achieved and other similar expressions. Such forward looking statements are based on assumptions made and information currently available to us and are subject to certain risks and uncertainties that could cause the actual results to differ materially from those expressed in any forward looking statements. Readers are cautioned not to place undue relevance on these forward looking statements. Sandhani AML expressly disclaims any obligation to update or revise any such forward looking statements to reflect new information, events or circumstances after the date of this publication or to reflect the occurrence of unanticipated events.

SANDHANI AML TEAM

Mir Ariful Islam

Managing Director & CEO Cell: +880 1730-325233 Email: arif@sandhaniaml.com

Md. Tanvir Islam

Chief Investment Officer Cell: +880 1787-698156 Email: tanvir@sandhaniaml.com

Hossain M. Fozle Elahi Manager Cell: +880 1886-644846 Email: fozle@sandhaniaml.com

Avik Podder

Senior Officer Cell: +880 1734-874983 Email: avik@sandhaniaml.com

MD. Imran Hossain

Analyst Cell: +880 1777-189733 Email: imran@sandhaniaml.com

Rifat Munjur Sunny

Analyst Cell: +880 1841-236277 Email: rifat@sandhaniaml.com